RadiFit EC centrifugal fans.

Compact, efficient, easily upgraded.

ebmpapst The engineer's choice





Fits, saves and makes sense!

Our RadiFit range of centrifugal fans with scroll housing and backward-curved blades is the new system solution for many applications in industry and ventilation technology. Thanks to the highly efficient GreenTech EC motors, it offers high efficiency at high pressures. They are also extremely compact, robust and light. Best of all, RadiFit fans match the standard installation dimensions for fans. This makes installing and replacing them child's play.

Typical applications in air conditioning

Example: Low profile air conditioning unit with RadiFit Ø 250 mm

In air-conditioned buildings, the warm air is used to adjust the temperature of the incoming air. In this process, fans convey the air through the heat exchanger and then through the intake and exhaust air ducts. Due to strict energy conservation regulations, the fans must not only be compact and flexibly controllable, but also highly efficient. Just like our new RadiFit.

Example: Central air handling unit with RadiFit ø 400 mm

Central air handling units use a variety of components such as filters, heat exchangers, humidifiers and de-humidifiers. The fans have to convey the air through all these components as well as through a branched system of ducts, whilst compensating for the high losses of pressure. At the same time, the system needs to use less space and allow many rooms to be ventilated according to demand. The solution comes in the form of our new EC centrifugal fans, which are flexible, robust and easy to install.


Typical industrial implementation

Example: Generator cooling with RadiFit ø 310 mm

A fan pushes the ambient air through narrow ducts on the generator in order to cool it. In this application, too, our centrifugal fans show off all their strengths. The integrated speed control allows the cooling to be adjusted to the load or heat generation of the generator at any time. The fan requires very little installation space, however, as it needs no separate control unit. It also requires no maintenance.







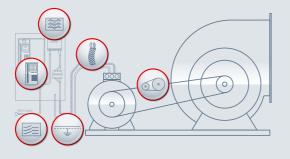


Retrofit: replace with highly efficient technology.

Energy efficiency means lower operating costs. Our centrifugal fans with GreenTech EC technology are so much more advanced than normal fans, that even retrofitting existing units quickly pays for itself. Furthermore, our new range has a particularly long service life and requires no maintenance at all, which results in further cuts to operating and life cycle costs. Finally, we deliver the fans complete with housing and installed controlled electronics (VSD). This also reduces your installation costs to a minimum. Comparing this to an obsolete belt drive and a flange-mounted motor makes the difference clear to see. Instead of connecting multiple components to each other at great effort and expense, RadiFit has everything integrated already, combined with minimal size and maximum energy efficiency.

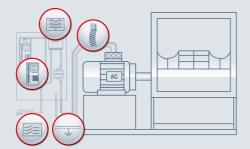
Centrifugal fans with belt drive

and external control electronics need a lot of space and have high maintenance costs related to wear-and-tear parts. Often, cheap and inefficient forward curved blowers are used here.



Centrifugal fans with standard AC motor

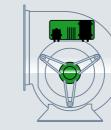
are complex systems which require a lot of space for drive and control.



Fans are often assembled from various different components, mostly from different manufacturers. The user then has to ensure that these components fit together. This costs time and money, as well as being very stressful.

RadiFit GreenTech EC centrifugal fan

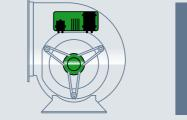
In comparison, the RadiFit GreenTech EC centrifugal fan shows impressive efficiency and compactness. Thanks to the simple Plug & Play exchange system, running costs and maintenance work can be greatly reduced.





RadiFit GreenTech EC centrifugal fan

The RadiFit impresses with its compactness and the efficient control technology of the GreenTech EC motor. With the innovative Plug & Play solution, operators can easily modernise their system and save costs over the long term.



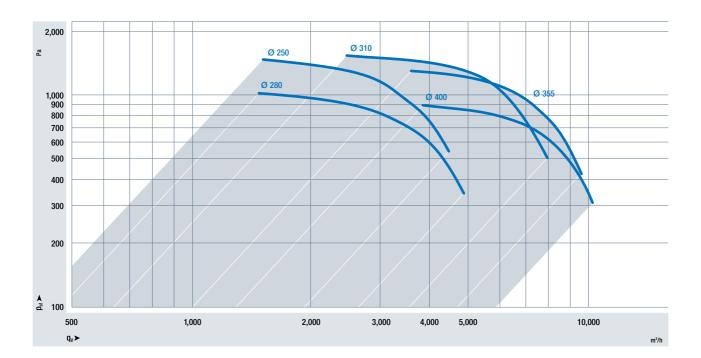


With the GreenTech EC solution from ebm-papst, you get a complete system, consisting of a motor, impeller and integrated variable speed drive. All from one source and ready configured. That means no extra components and simple commissioning.

The system solution for every power range.

The performance measurements for all fans are conducted on cutting edge chamber test rigs as per ISO 5801. The entire fan unit, consisting of the motor, the control electronics, the impeller and the housing, is measured at different load levels. This provides us with reliable data, meaning that when you are choosing your fans,

you can count on these values being met. This rules out any nasty surprises when commissioning the fans. The measurement data form the basis for the design program available on request. Use this software to calculate expected operating costs or conduct a cost analysis for the life cycle.



Nominal data		Nominal voltage range	Frequency	Speed/rpm ⁽¹⁾	Max. input power ⁽¹⁾	Max. current draw ⁽¹⁾	Perm. ambient temperature
Article number	Motor	VAC	Hz	min ⁻¹	W	Α	°C
D3G250-GG09	M3G084-GF	380-480	50/60	3,850	1,810	2.9	-25+40
D3G280-GG10	M3G084-GF	380-480	50/60	2,900	1,320	2.1	-25+40
D3G310-GG05	M3G112-IA	380-480	50/60	3,140	3,180	4.9	-25+40
D3G355-GG03	M3G112-IA	380-480	50/60	2,600	3,160	4.9	-25+40
D3G400-GG04	M3G112-IA	380-480	50/60	1,920	2,380	3.7	-25+40
	(1) Nominal data in oper	rating point with maximum load	and 400 VAC				

Superior in all areas.

Scroll housing

High static pressure

- High efficiency at high pressures
- Lower pressure loss at full discharge

Fewer interferences

- Lower sensitivity to installation disturbances
- Scroll housing tailored to the impeller
- Inlet nozzle ideally matched to the impeller

Light and robust

- Impeller, motor, control electronics and housing in a single compact unit
- Small construction volume at high flow rates
- Galvanised sheet steel, corrosion resistant
- Simple installation
 - Housing with discharge and connection flange
 - Foot variants with easily movable feet or rectangular frame
 - Market-standard metric installation dimensions (simple 1:1 replacement)



High-performance impeller

High static efficiency

- Aerodynamically optimised blade duct
- Lower noise emission
 - Offset arranged blades

Low vibration

- Dynamic balancing of the impeller motor unit minimises the creation of structure-borne noise and reduces the bearing load
- Proven vibration-insulated suspension

Robust design

- Suitable for constantly high circumferential speed
- Corrosion-resistant aluminium
- Robot-welded blades throughout







GreenTech EC motor

Unrivalled compactness

 The impeller is mounted directly onto the motor rotor

High efficiency

- Low copper and iron losses
- No slip loss due to synchronous running
- No magnetic hysteresis losses in the rotor due to the use of permanent magnets (ferrite)

Economical operation

- Optimised commutation permits partial-load operation up to 1:10
- while still maintaining high efficiency

Low noise emissions

- Commutation and stator design ensure low-noise magnetisation of the field system
- High, acoustically imperceptible pulse frequency

Long service life

- Maintenance-free bearings
- Brushless commutation

📑 Safe operation

 Insulated bearing system to avoid bearing currents



Electronics with connection section

Distance of the second second

- Continuously controllable speed
- Control signal 0-10 V DC and MODBUS
- Flexible cable exit/moveable connection area

Universally applicable

- Different voltage variants for global use
- Suitable for 50 and 60 Hz networks

Safe operation

- Integrated blocking and overheating protection
- Environment-resistant cable glands

Simple commissioning

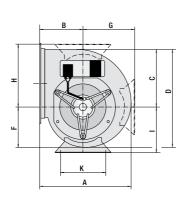
- Central terminal area for power connection, alarm relay and control and communication
- Secure separation between terminal areas and electronics
- High-quality connection terminals
- No programming required during commissioning

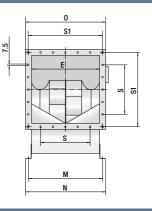


RadiFit for retrofit.

Two dimension systems have become established in recent years for housing fans. Imperial measurements in inches and metric measurements in line with DIN 323, norm series R20. The RadiFit fan housing sizes use metric dimensions and are therefore also suitable for 1:1 replacement in existing systems. Simple, fast, efficient.

RadiFit with mounting bracket (90°) and flange



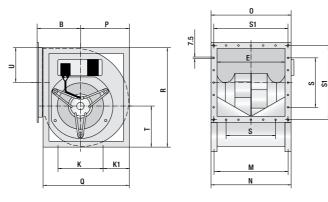


Dimensions in mm.

Article number	Α	В	C	D	E	G	Н	I	K	М	N	0	S	S1
D3G250-GG09-01	432	205	269	455	322	258	306	220	224	348	377	379	3 x 90	352
D3G280-GG10-01	474	225	302	512	361	270	331	243	280	392	416	418	3 x 90	391
D3G310-GG05-01	529	246	341	573	404	305	370	258	280	436	466	462	4 x 90	434
D3G355-GG03-01	592	271	383	648	453	340	409	287	355	494	515	511	4 x 90	483
D3G400-GG04-01	649	300	432	727	507	380	458	318	355	549	569	565	5 x 90	537

The RadiFit with mounting bracket is supplied with a connection flange on the outlet side and fastening feet mounted in the 90° housing position. The feet can be easily moved according to the housing positions at 0° and 270° . At 180° , the flange is preferred for mounting.

RadiFit with frame and flange



Dimensions in mm.

Article number	Α	В	C	D	E	G	H	I	K	K 1	Μ	N	0	P	Q	R	S	Т	U
D3G310-GG05-04	529	246	341	573	404	305	370	258	280	105	436	466	462	283	490	578	4 x 90	235	203
D3G355-GG03-04	592	271	383	648	453	340	400	287	355	95	494	515	511	319	544	656	4 x 90	267	227
D3G400-GG04-04	649	300	432	727	507	380	458	318	355	129	549	570	565	361	612	736	5 x 90	300	254

The RadiFit is also delivered with mounting frame and discharge side connection flange for sizes 310 and above.

www.ebmpapst.com

ebm-papst Mulfingen GmbH & Co. KG

Bachmühle 2 74673 Mulfingen Germany Phone +49 7938 81-0 Fax +49 7938 81-110 info1@de.ebmpapst.com



The engineer's choice